Mercedes Benz ECO Start-Stop, System Button Reversal SpecAuto Mercedes Solution for

Supports X156/W117/W176/W246









Emulator Wirres

- 1.Can Brown H (brown/white)
- 2.Can Brown L (brown)
- 3.12V 15 ACC (red)
- 4.GND 31 (browm)


The emulator must be connected to Brown CAN, and power must be supplied after ignition (ACC).

Recommended connections:

1. The location of the Brown Can is behind the Dashboard.




2.Unscre the 2 TORX screws






Brown CAN Gate Location
2.Connect Emulator CAN Wirres to Brown CAN Gate



Suggested place for 12V power supply and fuse



12V - ACC (15 After Ignition) - Fuse 5 Amp



GND



Results



After starting the car, the ECU Start Stop System light will automatically turn off after 10-15 seconds.

